Articulated Boom Lifts ANSI A92.20, CSA B354.6

Genie® Z®-30/20N & Z-30/20N RJ

Specifications

Models	Z-30/	Z-30/20N		ON RJ
Measurements	US	Metric	US	Metric
Working height max.(1)	36 ft	11.14 m	35 ft 2 in	10.89 m
Platform height max.	30 ft	9.14 m	29ft 2in	8.89 m
Horizontal reach max.	21 ft 5 in	6.53 m	20 ft 6 in	6.25 m
Up and over clearance max.	12 ft 8 in	3.86 m	12ft 8in	3.86 m
Platform length	2 ft 6 in	0.76 m	2ft 6in	0.76 m
B Platform width	3 ft 10 in	1.17 m	3 ft 10 in	1.17 m
• Height - stowed (tires)	6 ft 6.5 in	2 m	6 ft 6.5 in	2 m
Length - stowed (tires)	16 ft 9 in	5.11 m	17ft 5in	5.31 m
Storage height	6 ft 7 in	2.08 m	7ft 4in	2.24 m
G Storage length	11 ft 6 in	3.5 m	12ft	3.66 m
G Width (tires)	3 ft 11 in	1.19 m	3 ft 11 in	1.19 m
Wheelbase	5 ft 2 in	1.58 m	5ft 2in	1.58 m
Ground clearance - center	3.5 in	0.90 m	3.5 in	0.90 m

Productivity

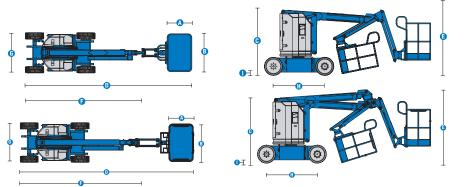
Troudctivity					
Lift capacity max unrestricted	500 lb	227 kg	500 lb	227 kg	
Platform rotation		18	80°		
Jib boom length	4ft	1.22 m	4ft	1.22 m	
Vertical jib rotation	139°				
Horizontal jib rotation	— 180°			80°	
Turntable rotation	355°				
Turntable tailswing	0 in	0 cm	0 in	0 cm	
Drive speed - stowed (tires) (2)	3.0 mph	4.8 km/h	3.0 mph	4.8 km/h	
Drive speed - raised (tires)	0.68 mph	1.1 km/h	0.68 mph	1.1 km/h	
Gradeability - stowed(2)	0,35 35 %			5%	
Tilt sensor activation (front to back/side to side)	2.5°/4.5°				
Turning radius - inside/outside (tires)	5ft 5in/10ft 7in	1.65 m/3.23 m	5ft 5in/10ft 7in	1.65 m/3.23 m	
Tires (solid, non-marking)	22×7×17.75 in	56×18×45 cm	22×7×17.75 in	56×18×45 cm	

Power

Power	48V DC (8>	48V DC (8×6V 350Ah)		
Auxiliary power unit	48V DC (8×6V 350Ah) 48V DC (8×6V 350Ah) 24V DC			
Hydraulic tank capacity	4 gal	15.1 L	4 gal	15.1 L
Weight ⁽³⁾ and Floor Loading ⁽⁴⁾				
Weight ⁽³⁾ and Floor Loading ⁽⁴⁾ Weight (tires)	14,183 lb	6,433 kg	14,233 lb	6,455 kg
	14,183 lb 103 psi	6,433 kg 710 kPa	14,233 lb 103 psi	6,455 kg 710 kPa

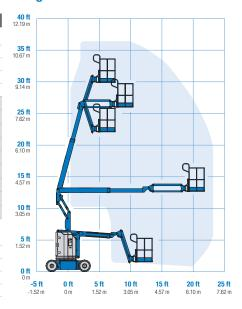
Sound and Vibration Levels

Sound Pressure level (ground workstation)	< 70 dBA				
Sound Pressure level (platform workstation)	< 70 dBA				
Vibrations	8ft 2in/s ²	2.5 m/s ²	8ft 2in/s ²	2.5 m/s ²	

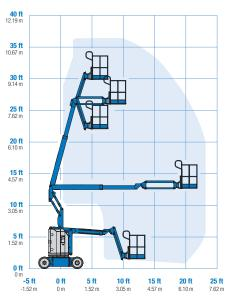


- (1) The metric equivalent of working height adds 2 m to platform height. The imperial equivalent adds 6 ft to platform height.
- (2) Gradeability applies to driving on slopes and may vary depending on options and machine configurations. See operator's manual for details regarding slope ratings.
- (3) Weight refers to standard configuration and may vary depending on options and/or country standards.
- (4) Floor loading information is approximate and may vary depending on options and machine configurations. It should be used only with adequate safety factors.

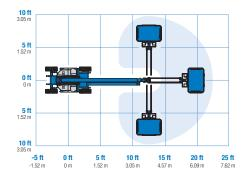
Range of motion Z-30/20N



Jib range of motion Z-30/20N RJ



Range of motion Z-30/20N RJ





Articulated Boom Lifts ANSI A92.20, CSA B354.6

Genie® Z®-30/20N & Z-30/20N RJ

SKU: Standard Model

- **Z30N0001AE0001:** Z-30/20N, DC Power, 2WD
- **Z30NRJ01AE0003:** Z-30/20N RJ, DC Power, 2WD
- Z30NRJ01AE0001: Z-30/20N RJ, DC Power, Swing gate, 2WD
- * Build to Order

Opt	tion availability	S	S+	Bt0
	Standard FLA battery	V	V	V
<u>~</u>			0	0
Power	Battery charge indicator (BCI)			0
Ъ	Low voltage interrupt (LVI) with battery charge indicator (BCI)			0
	Power Inverter, 800W, 120V AC, 60Hz		0	0
	3ft 10in/1.17m steel platform	V	V	V
	Platform swing gate			0
	Air line to platform			0
	Aircraft protection kit			0
	Control box covers			0
	Lift Guard Half Mesh panels with swing gate			0
Ε	Light Package: drive and work lights			0
ori	Platform auxiliary top rail			0
Platform	AC Power cord to platform	V	V	V
₽	Drive enable system	V	V	V
	Horn	V	V	V
	Lift Guard Contact Alarm	V	V	V
	Platform load sense system	V	V	V
	Proportional controls	V	V	V
	Self-leveling platform	V	V	V
	Travel alarm package: flashing beacons, descent, travel and tilt alarms	V	V	V
	Lift Connect Telematics	V	V	V
	Lift Connect with Access Manager upgrade		0	0
	Biodegradable hydraulic oil			0
	Cold weather hydraulic oil			0
S	Fire resistant hydraulic oil			0
SS	Solid, non-marking tires	V	V	V
Chassis	Hostile environment kit			0
O	Chassis tilt drive function cut-out	V	V	V
	Dual front wheel sealed AC electric drive motors	V	V	V
	Dual parallelogram lift linkage	V	V	✓
	Hour meter	V	V	V
	Zero tail swing	V	V	V

S Standard
S+ Standard +
■ Bt0 Build to Order
✓ Standard Features
Options







Zero Tailswing

Narrow Access

Rotating Jib



Genie Genuine Accessories(1)

- Lift Tools Productivity Tools
- Lift Connect Telematics
- Tech Pro Link Handheld Device

(1) More accessories available from Genie Genuine Parts.

Product specifications are subject to change without notice or obligation. Photographs and/or drawings herein are for illustrative purposes only. Refer to the appropriate Operator's Manual for instructions on proper equipment use. Failure to follow instructions in the Operator's Manual may result in serious injury or death. The only warranty applicable to our equipment is the standard written warranty applicable to the particular product and sale and we make no other warranty, express or implied. Products and services listed may be trademarks, service marks or trade names of Terex Corporation and/or their subsidiaries in the USA and many other countries. Terex, Genie, Quality By Design, Xtra Capacity, Lift Power, Lift Guard, Lift Tools, Lift Connect and Tech Pro Link are registered trademarks of Terex Corporation or its subsidiaries.

