Genie[®] GS[™]-3232 & GS-3246

Specifications

Models	GS-3232	E-Drive	GS-3246	E-Drive
Measurements	US	Metric	US	Metric
Working height max indoor ⁽¹⁾	38 ft 1 in	11.78 m	38 ft 1 in	11.78 m
Working height max outdoor ⁽¹⁾	24 ft	7.49 m	28 ft	8.71 m
🛆 Platform height max indoor	32 ft 1 in	9.78 m	32 ft 1 in	9.78 m
A Platform height max outdoor	18 ft	5.49 m	22 ft	6.71 m
B Platform height - stowed	4 ft 4 in	1.32 m	4 ft 4 in	1.32 m
🕒 Platform length - outside	7 ft 5 in	2.26 m	7 ft 5 in	2.26 m
Platform length - outside, extended	10 ft 5 in	3.18 m	10 ft 5 in	3.18 m
Slide-out platform extension deck - length	3 ft	0.91 m	3 ft	0.91 m
Platform width - outside	2 ft 8 in	0.81 m	3 ft 9.5 in	1.16 m
Guardrail height	3 ft 7 in	1.10 m	3 ft 7 in	1.10 m
Toeboard height	6 in	15 cm	6 in	15 cm
Height - stowed (folding rails)	8 ft	2.44 m	8 ft	2.44 m
Height - stowed (rails lowered)	6 ft 10 in	2.08 m	6 ft	1.83 m
Length machine - stowed	8 ft	2.44 m	8 ft	2.44 m
Length machine - stowed, extended	10 ft 11 in	3.33 m	10 ft 11 in	3.33 m
G Width	2 ft 8 in	0.81 m	3 ft 10 in	1.16 m
🖰 Wheelbase	6 ft 1 in	1.85 m	6 ft 1 in	1.85 m
Ground clearance (center) - pothole guards retracted	5 in	12 cm	5 in	12 cm
O Ground clearance - pothole guards deployed	0.9 in	2.30 cm	0.9 in	2.30 cm

Productivity

Max. platform occupancy (in/out)	2/1				
Lift capacity	500 lb	227 kg	700 lb	318 kg	
Lift capacity - extension deck extended	250 lb	113 kg	250 lb	113 kg	
Max. platform drive height	32 ft 1 in	9.78 m	32 ft 1 in	9.78 m	
Drive speed - stowed	2.0 mph	3.2 km/h	2.0 mph	3.2 km/h	
Drive speed - raised	0.5 mph	0.8 km/h	0.5 mph	0.8 km/h	
Gradeability - stowed ⁽²⁾	25 %				
Turning radius - inside/outside	0/7 ft	0/2.13m	0/7 ft 6 in	0/2.29 m	
Lifting speed - raise/lower	58/32 sec		53/34 sec		
Tilt sensor activation (front to back/side to side)	3°/1.5°				
Max. outrigger leveling (front to back/side to side)	3°	/5°	-		
Tires - solid non-marking	15×5 in	38×13 cm	15×5 in	38×13 cm	

Power					
Power	24V DC (4×6V 225Ah)				
Hydraulic tank capacity (E-Drive)	4 gal	15L	4 gal	15 L	
Weight ⁽³⁾ and Eleor Loading ⁽⁴⁾					

Weight⁽³⁾ and Floor Loading⁽⁴⁾

Weight	5,367 lb	2,434 kg	5,218 lb	2,367 kg
Tire load max.	1,909 lb	866 kg	2,227 lb	1,010 kg
Tire contact pressure	125 psi	864 kPa	146 psi	1,021 kPa
Occupied floor pressure	307 psf	14.72 kPa	210 psf	10.23 kPa

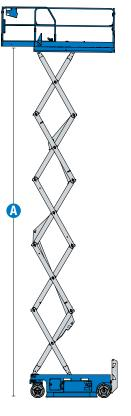
Sound and Vibration Levels

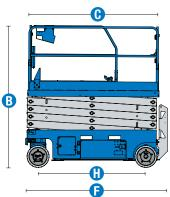
Sound Pressure level (ground workstation)	< 70 dBA				
Sound Pressure level (platform workstation)		<70) dBA		
Vibrations	< 8 ft 2 in/s ²	$< 2.5 m/s^2$	< 8 ft 2 in/s ²	$< 2.5 m/s^2$	

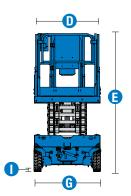


- (4) Floor loading information is approximate and may vary depending on options and machine configurations. It should be used only with adequate safety factors.









Genie[®] GS[™]-3232 & GS-3246

SKU: Standard Model

- GS323201AE0004: GS-3232, E-Drive
- GS324601AE0002: GS-3246, E-Drive
 - * Build to Order

Opt	tion availability	S	S+	Bt0
	Standard FLA flooded lead acid batteries	 ✓ 	V	V
P.	AGM Maintenance-free batteries		0	0
Power	Drive cut-out while charging		0	0
Б	Power Inverter		0	0
	Rear recessed charger receptacle	 ✓ 	~	V
	Electric horn	v	~	v
	Automotive-style horn		О	0
	Air line to platform			0
	AC power to platform	 ✓ 	V	V
	Descent, tilt and motion alarm	 ✓ 	V	V
_	Diamond plate platform deck	 ✓ 	~	V
Platform	Dual LED flashing beacons	 ✓ 	V	V
f	Folding rails, Full-height swing gate (GS-3246)	 ✓ 	V	V
<u>la</u>	Folding rails, Half-height swing gate (GS-3232)	 ✓ 	V	V
	Lanyard attachment points	 ✓ 	V	V
	Platform control guard (PCON)	 ✓ 	V	V
	Platform load sense system	 ✓ 	V	V
	Proportional drive and lift	 Image: A set of the set of the	~	v
	Slide out extension deck	 ✓ 	V	V
	SmartLink dual zone control system	 ✓ 	~	v
	Lift Connect Telematics		0	0
	Lift Connect with Access Manager upgrade		О	0
	Biodegradable hydraulic oil			0
	Lift Tools Spill Guard (E-Drive)			0
	Auto leveling hydraulic outriggers (GS-3232)	 ✓ 	V	V
	Auxiliary platform lowering	 ✓ 	V	V
<u>.</u>	Driveable at full height	 ✓ 	V	V
SS	Dual front wheel AC electric drive motors (E-Drive)	 ✓ 	V	V
Chassis	Dual wheel multi-disc brakes	 ✓ 	V	\sim
	Electric brake release (E-Drive)	 ✓ 	V	V
	Fork pockets	 ✓ 	 V 	V
	On board diagnostic system with battery charge indicator	 ✓ 	V	V
	Pothole protection	 ✓ 	V	V
	Solid non-marking tires	 ✓ 	 V 	V
	Tech Pro Link connector	 ✓ 	 V 	V
	Tie-down and lifting points	 ✓ 	V	V



Genie Genuine Accessories⁽¹⁾

- Lift Tools Productivity Tools
- Lift Connect Telematics
- Tech Pro Link Handheld Device

(1) More accessories available from Genie Genuine Parts.

Product specifications are subject to change without notice or obligation. Photographs and/or drawings herein are for illustrative purposes only. Refer to the appropriate Operator's Manual for instructions on proper equipment use. Failure to follow instructions in the Operator's Manual may result in serious injury or death. The only warranty applicable to our equipment is the standard written warranty applicable to the particular product and sale and we make no other warranty, express or implied. Products and services listed may be trademarks, service marks or trade names of Terex Corporation and/or their subsidiaries in the USA and many other countries. Terex, Genie, Quality By Design, Xtra Capacity, Lift Power, Lift Guard, Lift Tools, Lift Connect and Tech Pro Link are registered trademarks of Terex Corporation or its subsidiaries.

Updated 11/21



